



TRELLIS consists of two contemporary textures - wood and concrete, moulded and imprinted onto a single, large sized stoneware slab. The colour range is neutral, suitable for any location. The distinctive combination of surfaces creates a versatile collection suitable for indoor and outdoor use in both residential and commercial settings.

PRODUCT TYPE: Full colour bodied porcelain

COLOURS: White, Ice, Smoke, Clay and Wood

SIZES: 600x600mm and 200x200mm

Rectified Edges

FINISHES/USAGE: Blend Textured. Textured, Birch Textured

and Solid Matt Wall and Floor

AESTHETIC QUALITIES: Wood and concrete look

TECHNICAL DATA: More technical data on the last page

P3 Pendulum Slip rating (All colours

except Trellis White)

VARIATION:

\/2

Variation is an inherent property of tiles and stone. Sizes are nominal and may include a joint. Visit http://www.skheme.com/Conditions.aspx for all disclaimer, copyright and terms and conditions.



PRODUCT SPECIFICATIONS

SIZES	FINISHES	TILE EDGE	SLIP RATING
200x200mm	BLEND TEXTURED	RECTIFIED	P3 Pendulum**
600x600mm	BLEND TEXTURED	RECTIFIED	P3 Pendulum**
600x600mm	SOLID MATT	RECTIFIED	P3 Pendulum**

- * Indent item Subject to stock availability overseas, please allow 10-12 weeks lead time from date of order confirmation. Minimum quantity may apply.
- **Trellis White Blend Textured and Trellis White Solid Matt are not rated P3 Pendulum



WHITE BLEND TEXTURED





ICE BLEND TEXTURED

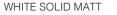



SMOKE BLEND TEXTURED

FORMATS









ICE SOLID MATT*



SMOKE SOLID MATT*



PRODUCT SPECIFICATIONS

SIZES	FINISHES	TILE EDGE	SLIP RATING
200x200mm	BLEND TEXTURED	RECTIFIED	P3 Pendulum
600x600mm	BLEND TEXTURED	RECTIFIED	P3 Pendulum
600x600mm	SOLID MATT	RECTIFIED	P3 Pendulum
600x600mm	TEXTURED	RECTIFIED	P3 Pendulum
600x600mm	BIRCHTECTURED	RECTIFIED	P3 Pendulum

^{*} Indent item - Subject to stock availability overseas, please allow 10-12 weeks lead time from date of order confirmation. Minimum quantity may apply.



CLAY BLEND TEXTURED*




WOOD TEXTURED*

FORMATS

200x 200mm

600x600mm



CLAY SOLID MATT*



WOOD BIRCH TEXTURED*





























	technical characteristics	test method	value
۵ ۵ ۵ ۵ ۵	water absorption	iso 10545-3	E <=0,04%
和市	frost resistance	iso 10545-12	complies with standard
ßô	bending strength	iso 10545-4	53 N/mm²
©	resistace to deep abrasion	iso 10545-6	<128mm³ complies with standard
± [thermal shock resistance	iso 10545-9	complies with standard
	chemical resistance	iso 10545-13	UA ULA UHA
·==	slip resistance	din 51130	R10