## skheme

R

T




## cotto 2.0

Boasting a beautiful textured surface, Cotto 2.0 captures the warm variations of natural terracotta and is suitable for wall and floor applications. Available in contemporary sizes, this tile infuses spaces with sophisticated Mediterranean flair.





150x300mm



600x600mm





white matt








DIMENSIONS	brick format	75x300mm 150x300mm 600x600mm	matt matt matt	all colours neutra l aldea l cuero all colours
MATERIAL				glazed porcelain
VARIATION				V2
TILE EDGE				rectified
THICKNESS			tile	10mm
SLIP RATING		matt	P3	indoor & outdoor


neutra matt

cuero matt

aldea matt

**Bricklays Pictured:** Left: Cuero Right: Aldea Bottom Left: Neutra








## technical data

PROPERTIES	test method	PRESCRIBED VALUES	VALUE
water absorption	ISO 10545-3	≤0.5%	≤0.2%
bending strength	ISO 10545-4	≥ 35 N/ mm2	compliant
thermal shock resistance	ISO 10545-9	No sample must show visible defects	compliant
deep abrasion resistance	ISO 10545-6	≤ 175 mm3	compliant
resistance to chemicals	ISO 10545-13	Declared value	compliant
resistance to frost	ISO 10545-12	Resistant	compliant
resistance to staining	ISO 10545-14	Minimum class 3	compliant
surface quality	ISO 10545-2	Complies with the standards	≥95%



Please note that all products must be fabricated using score & snap method and/or wet cutting in conjunction with AS/NZS 1716:2012, AS/NZS 1715:2009, AS/NZS 60335.2.69:2017. For more information please refer to: https://www.safework.nsw.gov.au

Variation is an inherent property of tiles and stone. Sizes are nominal and may include a joint.