
## skheme®

# Geometric



Designed in house by Skheme, GEOMETRIC is a combination of timber look tiles, white porcelain and real Carrara C marble.

PRODUCT TYPE:	Porcelain and natural stone mosaics	
COLOURS:	Timber Carrara C, Timber White	
SIZES:	208x302mm and 302x336mm Rectified Edges	
FINISHES/USAGE:	Mix Honed, Mix Matt (Wall and Floor)	
esthetic qualities:	Pattern, marble, timber look	
TECHNICAL INFO:	Some important points to consider when working with natural stone:	
	<ul><li>Use fast setting adhesives</li><li>Apply sealers such as DRY TREAT</li></ul>	

- Apply sealers such as DRY TREAT during the installation process
- Use stone friendly grout and silicones

VARIATION:



### skheme®

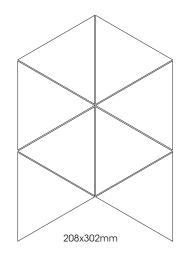
## Geometric


#### PRODUCT SPECIFICATIONS

SIZES	FINISHES	TILE EDGE
208x302mm	MIX HONED	RECTIFIED
208x302mm	MIX MATT	RECTIFIED

\*NB Trio Mosaics have 10 random sheet patterns per box.

#### FORMATS





GEOMETRIC TRIO CARRARA C

GEOMETRIC TRIO TIMBER WHITE

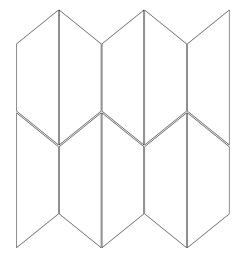
### skheme®

## Geometric

#### PRODUCT SPECIFICATIONS

SIZES	FINISHES	TILE EDGE
302x336mm	MIX HONED	RECTIFIED
302x336mm	MIX MATT	RECTIFIED








GEOMETRIC POLY CARRARA C

GEOMETRIC POLY TIMBER WHITE

302x336mm



## Geometric



Variation is an inherent property of tiles and stone. Sizes are nominal and may include a joint.



## Geometric



Variation is an inherent property of tiles and stone. Sizes are nominal and may include a joint.